Standalone Project Template for Jira

On this page

General Information

Projects Templates

- General Information
- Standalone Project Template for Jira
- Description
- Install addon
- General Configuration
- Usage
- Result
- Release Notes



Standalone Project Template for Jira

by MrAddon® by TecnoFor



Server



Paid



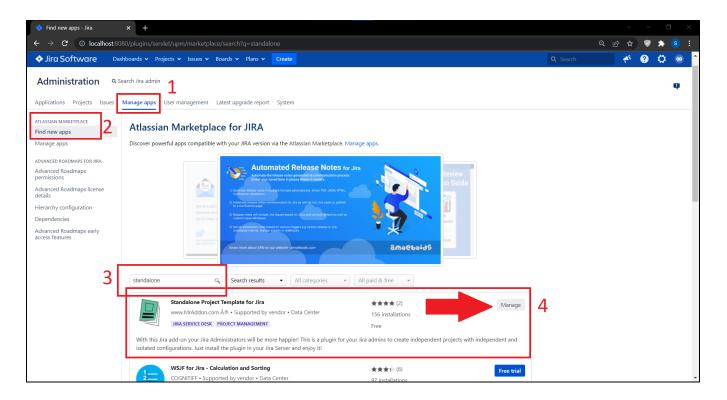
Create new projects with independent configuration from scratch.

Description

Create new projects with independent configuration from scratch and using a copy of a Permissions Scheme Template called **'Standalone Project Template'** (You must create the Permission Scheme with this name first).

Install addon

After download the JAR, install using the link in Manage apps page, search addon as show in following the image:



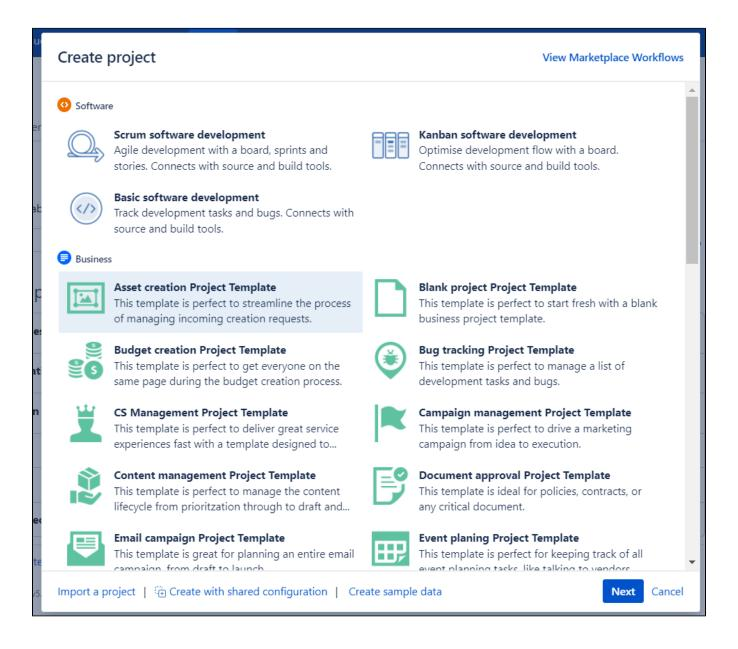
General Configuration

Addon doesn't introduce a specific **General Configuration page.** However, only one configuration is needed. We can define a specific **Permi ssion Scheme** for own new project. Just define one named **Standalone Project Template.**

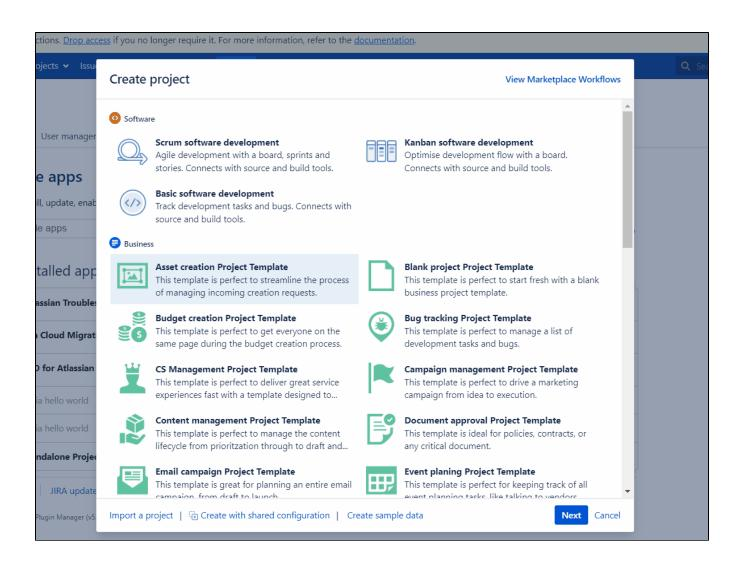
Notification schemes Permission schemes	Jira Service Desk Permission Scheme for Project COVID	testsdbasico	Permissions Copy Edit Delete
Permission schemes	This Jira Service Desk Permission Scheme was generated for Project COVID		
	Jira Service Desk Permission Scheme for Project SD This Jira Service Desk Permission Scheme was generated for Project SD	SERVICE DESK	Permissions Copy Edit Delete
	Jira Service Desk Permission Scheme for Project TESSDSS This Jira Service Desk Permission Scheme was generated for Project TESSDSS	• testsd	Permissions Copy Edit Delete
	Standalone Project Template Standalone Project Template		Permissions Copy Edit Delete
		03003-sha1:c034048) · About Jira · Report a problem on license. Please consider purchasing it today.	
	A AT	LASSIAN	



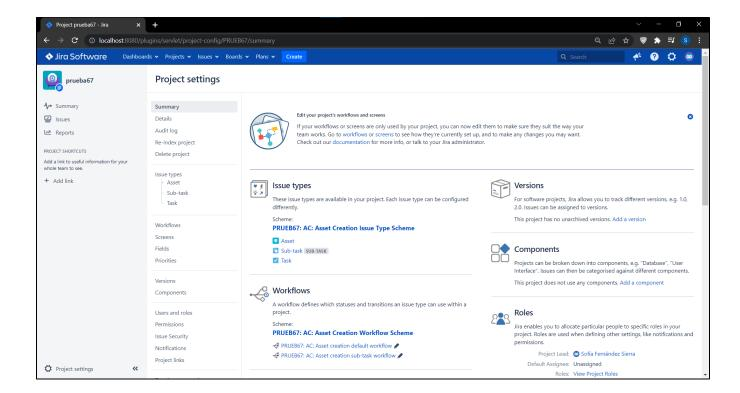
To activate the new project, just start create a new project and select the new Project template added, as shown in following figure:



Create a new project is very easy, only con can follow this GIF:



If a Permission scheme is defined, this is the final result:



After the creation, we can easily customize any project configuration. $\ensuremath{ \ensuremath{ \ \ } }$

Result

We can define own standalone project using own template.

Release Notes